Museum Hours

Admission

9:30 am to 5 pm (admission until 4:30 pm)

Туре	Category	Museum and Planetarium	Museum Only
Admission fees (one admission, one day only)	Adults	800 yen	400 yen
	College & high school students	500 yen	200 yen
	Groups	30 or more = 10% discount. 100 or more = 20% discount.	
Annual pass	Adults	3,200 yen	1,600 yen
	College & high school students	2,000 yen	800 yen

- * Junior high school students and under; free.
- * College and high school students; ID required.
- * Special exhibits may require additional fees.

Museum Holidays

*Subject to change.

Mondays

(If it's a public holiday, the following Tuesday is closed instead.)

The 3rd Friday of the month

(If it's a public holiday, the next Friday is closed instead.)

The New Year's holiday

Directions

Please use public transportation.



The museum is located about a 5 minute walk from public transportation!

By subway: Fushimi Station, exit 4 or 5 (Higashiyama or Tsurumai lines) By city bus: Hirokoji Fushimi.

By Meitetsu bus: Shirakawa koen-mae.


Website: http://www.ncsm.city.nagoya.jp/en/




17-1, Sakae 2-chome, Naka-ku, Nagoya, 460-0008 Japan

Tel.: (052) 201-4486 FAX: (052) 203-0788

Group reservations Tel.: (052) 231-9771



Featuring the world's largest dome screen



Experience the wonders of nature

Large exhibits

New knowledge starts with curiosity!

Permanent exhibitions








Watch Touch and Discover

Where will you start?

Life Science Building

*Refer to other brochures.



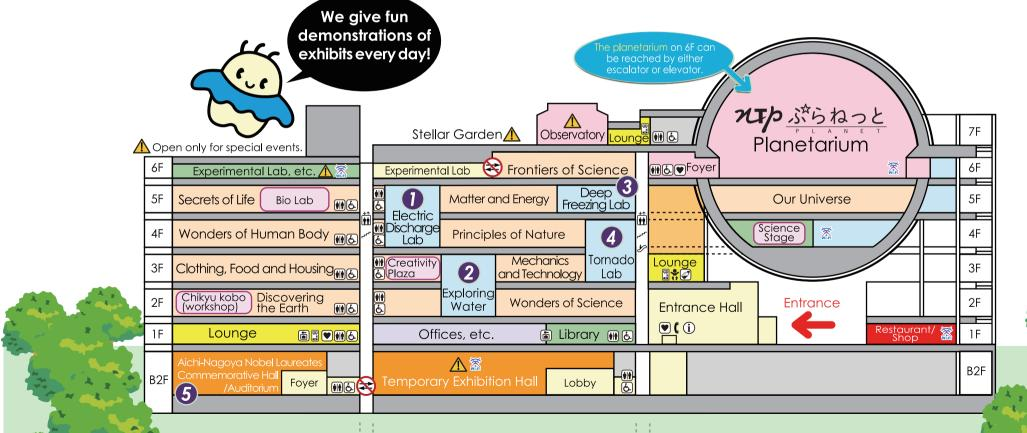






Astronomy Building





Science and Technology Building

※English explanation of exhibits are available on information Kiosks on each floor.